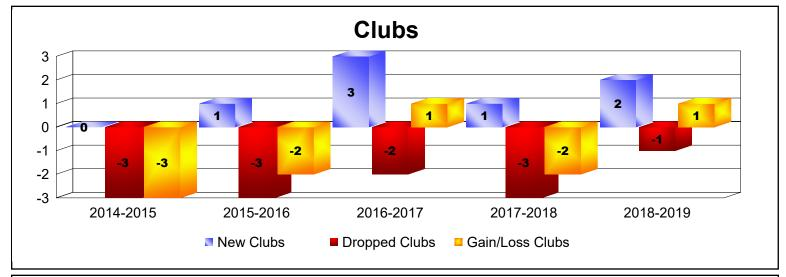
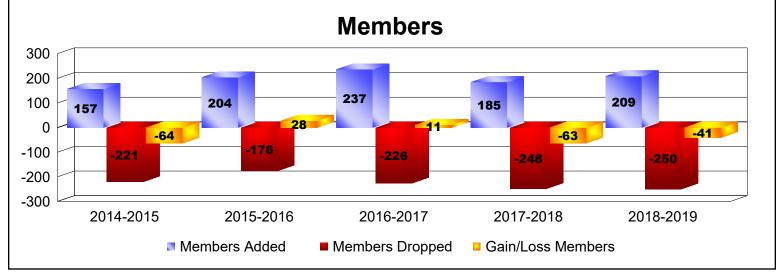
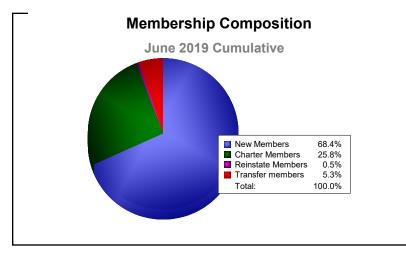
District 2 T2

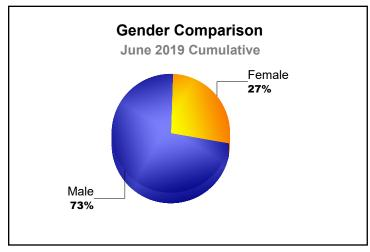
As of June 2019 Cumulative

Year	New Clubs	Dropped Clubs	Gain/ Loss Clubs	New Members	Charter Members	Reinstate Members	Transfer Members	Total Member Added	Total Members Dropped	Gain/ Loss Members
2014-2015	0	-3	-3	129	0	25	3	157	-221	-64
2015-2016	1	-3	-2	170	22	3	9	204	-176	28
2016-2017	3	-2	1	142	78	6	11	237	-226	11
2017-2018	1	-3	-2	147	27	4	7	185	-248	-63
2018-2019	2	-1	1	143	54	1	11	209	-250	-41
Average	1	-2	-1	146	36	8	8	198	-224	-26









MBR0065 Page 1 of 1 10/23/2019 1:29:16PM